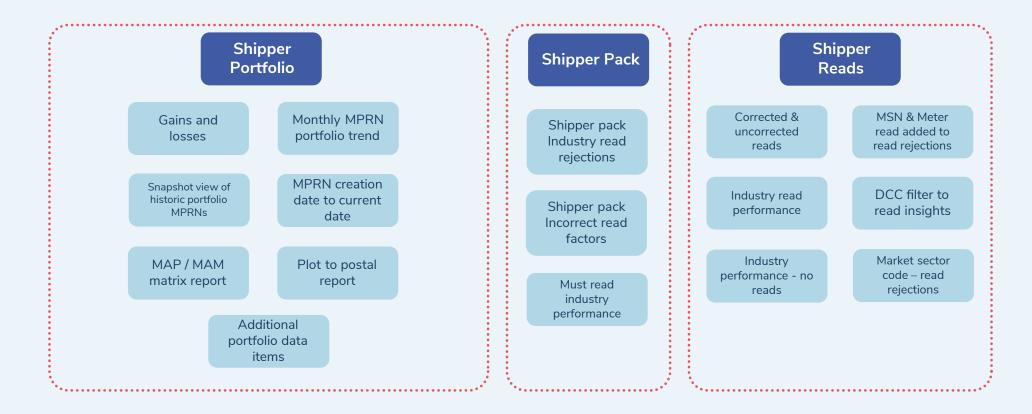




Shippers



PAFA related AQ UIG **Asset** Auto correction View of rolling / Transfer reads Additional info 12-month view factor process **FYAQ** becoming rejected transfer at national level sites actual reads Market sector Market sector Class 1 & 2 Creation and UIG graphs and code – no meter code filters estimated realisation of charts recorded consumption unregistered EUC filter on No meter AQ reporting recorded by Projection of SAR Replacement Class & EUC national UIG transactions reads - actual Align AQ No meter overview / rolling recorded from dashboards MPRN creation confirmation date to current date % of portfolio Time from meter AQ at Risk by aged AQ creation and current date New formula Rolling AQ year AQ MPRN bypass increase 300% snapshot flag Winter consumption AQs of 1 info new gains



Prior XRNs potential future supplements

Mod 691 Class 2, 3 or 4 moved to 1

Mod 692 auto updates to MRF

XRN 4645 rejected incrementing reads for isolations

XRN 4832 MPRNs affected by defect 838

XRN 4990 Mod 664 2 month fails Upcoming XRNs

XRN 5615 Vacant Sites Reconciliation

MPRN level charge data

Commodity / Amendment by Class

Unreconciled energy by Class & Supplier Summary Capacity by Class

Invoice history

Historic Commodity
/ Amendment

Unreconciled MPRNs

Capacity summary history trend

Commodity / Amendment summary Commodity /
Amendment history
by supplier

Summary Capacity Capacity history trend by Supplier

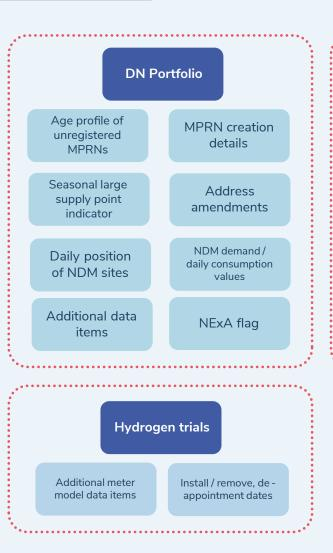
As above split by supplier

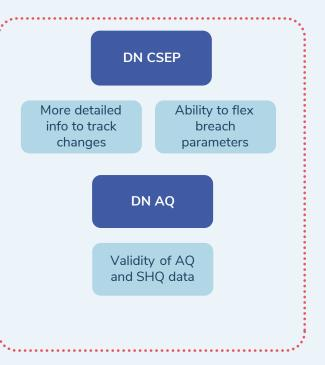
Commodity / Amendment history by Class

Capacity by Supplier Capacity history trend by Class

Distribution Networks









IGTs

